

Online Learning

Last Modified on 15/01/2024 4:05 pm AEDT

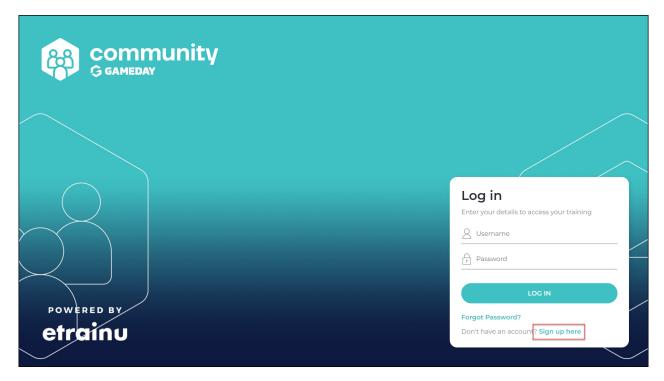
As a Passport administrator, you can also create an account to access our **Online Learning Portal**, which includes a suite of interactive training modules designed to give you an in-depth understanding of certain features within the platform.

To access the Online Learning Portal:

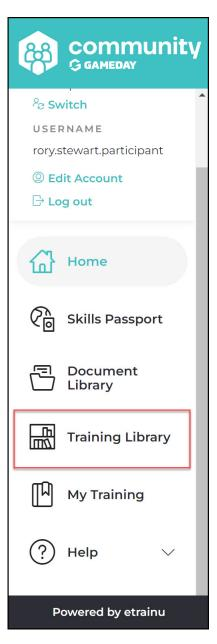
1. Open your Avatar menu in Passport and click ONLINE LEARNING

Q Search	ti‡				? 🌲 🗘	RS	
GameDay Passport Training Help					Rory Stewart		
	Data la	0			My Accou		
	Details Edit	Contacts Edit			Support Sign out		
	12 Stack Lane	President (Primary Contact)	Vice President	Treasur	• • • • • • •		
3	Melbourne VIC, AUSTRALIA, 3000 +61400100200 (<i>Phone</i>) <u>hello@mygameday.app</u>	Margaret Bell 0400100200 <u>hello@mygameday.app</u>	Barry Driscoll 0400100201 <u>hello@mygameday.app</u>	04001002	Melissa Boyle 0400100202 <u>hello@mygameday.app</u>		
Add/Edit Logo		Secretary					
		Barrett Ferguson 0400100203 <u>hello@mygameday.app</u>					
		Show more 💙					


2. If you don't have an account for the Online Learning Portal, you can create one by selecting **SIGN UP HERE** and following the prompts to create your account.



3. Once you are in the Online Learning Portal, use the **TRAINING LIBRARY** option in the left-hand menu to access the training courses.



4. Once you've found a course you'd like to take, click the **ENROL** button.



5. Click **START** to begin the training.

